# Town Hall Meeting October 16, 2007

Southeast Dallas Overview

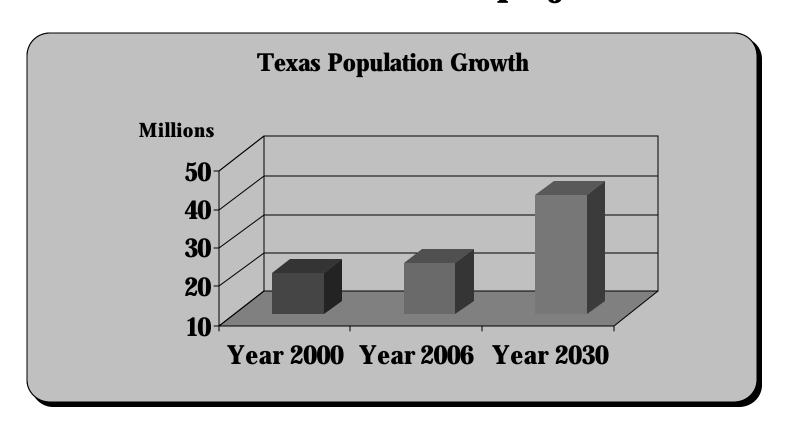
State Senator Royce West District 23

# **Texas Population Growth**

**Year 2000 – 20,851,820** 

**Year 2006 – 23,507,820** 

**Year 2030 – 41,117,590 (projected)** 

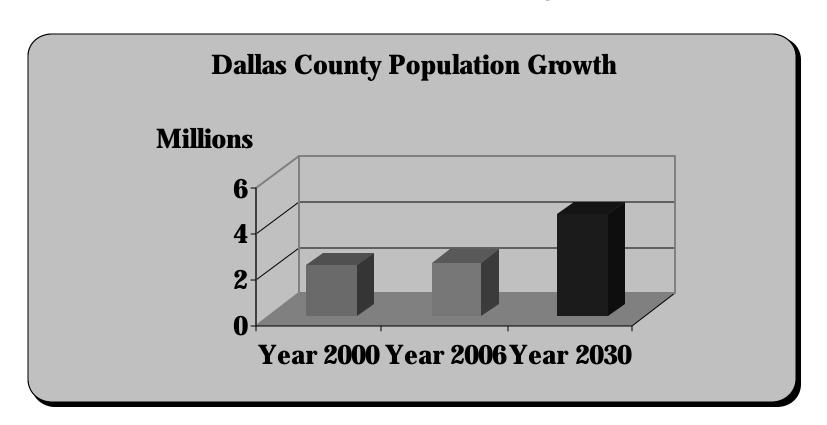


# **Dallas County Growth**

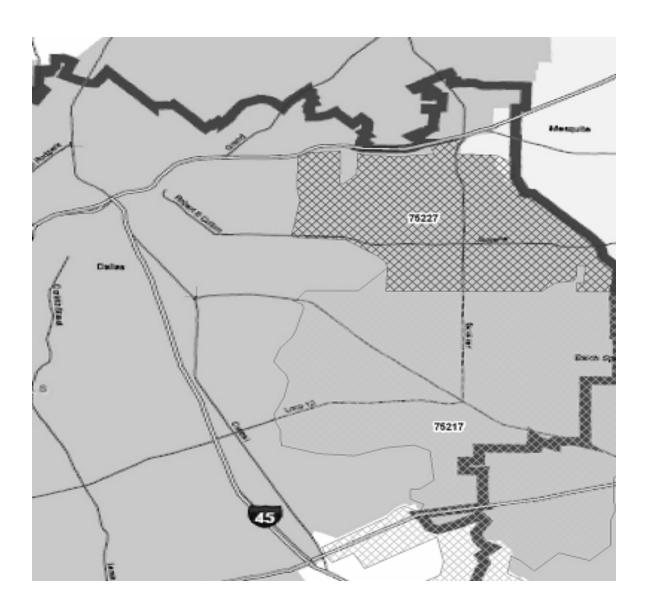
**Year 2000 – 2 218,899** 

**Year 2006 – 2,345,815** 

**Year 2030 – 4,422,781 (projected)** 



## SE Dallas/Pleasant Grove



## 75217 Population

**Year 2000 - 70,409** 

**Year 2006 - 71,161** 

**Year 2011 Projected – 73,359** 

#### **Ethnicity**

	<b>Year 2000</b>	<b>Year 2006</b>	<b>Year 2011</b>
Black	23,773	23,054	22,568
White	24,924	32,023	36,460
Hispanic	32,804	38,241	42,243

## **75217** continued....

#### **Average Household Income**

**Year 2000 –\$38,783** 

**Year 2006 - \$43,584** 

**Year 2011 Projected – \$48,489** 

#### **Major Employers**

DAL-TILE CORP
COMSTOCK, E. B. MIDDLE SCHOOL
FLORENCE, FRED F. MIDDLE SCHOOL
SAMUELL, W.W. HIGH SCHOOL
SPRUCE, H. GRADY HIGH SCHOOL
DURO METAL MANUFACTURING CO
RYLIE FAMILY FAITH ACADEMY
METHODIST HOSPITALS OF DALLAS
DALLAS METROCARE SERVICES

ALBERTSONS KROGER CO. CSCS, INC. CITY OF DALLAS

## 75227 Population

Year 2000 –50,789 Year 2006 – 51,216 Year 2011 Projected – 51,931

### **Ethnicity**

	<b>Year 2000</b>	<b>Year 2006</b>	<b>Year 2011</b>
Black	18,664	22,857	25,693
White	18,332	22,857	<b>25,693</b>
Hispanic	21,758	25,685	28,526

## **75227** continued....

#### **Average Household Income**

**Year 2000 - \$40,580** 

**Year 2006 - \$41,965** 

**Year 2011 Projected – \$47,002** 

#### **Major Employers**

TIMBERLAWN MENTAL HEALTH SYSTEM COCA-COLA BOTTLING CO-N TX TITCHE, EDWARD ELEMENTARY HOOD, JOHN B. MIDDLE SCHOOL SKYLINE HIGH BRENTWOOD PLACE I, II, II DALLAS COUNTY SCHOOLS DRS TRAINING & CONTROL SYSTEMS MIDWEST DRYWALL CO INC FACILITY CONSTRUCTION SERVICES BEN E KEITH

STEVENS TRANSPORT INC
PRIOR GASKETS INC
MORLEY-MOSS INC
BUCKNER BAPTIST BENEVOLENCES
PARAGON LEASING LP
BUCKNER BAPTIST BENEVOLENCES
BUCKNER BAPTIST BENEVOLENCES
TRAILER CONDITIONERS INC
BRENTWOOD PLACE I, II, III
CONTINENTAL ELECTRONIC CORP
NOGALES PRODUCE INC

## **SE Dallas Education**

# SE Dallas Education Overview Age 25 and up - 2007

75217 has 51% who have graduated high school, 4% have graduated from college, and 49% without a high school diploma.

75227 has 59% who have graduated high school, and 10% have graduated from college, and 41% without a high school diploma.

# SE Dallas HS Accountability Ratings – 2007

**Skyline HS - Academically Acceptable** 

H. Grady Spruce HS - Academically Unacceptable (3rd year)

W.W. Samuel HS - Academically Unacceptable (3rd year)

Seagoville HS - Academically Unacceptable (2nd year)

## **SE Dallas Drop-Outs**

	<b>Drop-Out</b>
W.W. Samuel HS	29.7%
Seagoville HS	<b>24.1%</b>
Skyline High	10.3%
H. Grady Spruce HS	33.7%

Total DISD 19.4%

## **SE Dallas College Going Rates**

**College - Going** 

W.W. Samuel HS 26%

Seagoville HS 41%

Skyline High 40%

H. Grady Spruce HS 21.6%



A Dallas County Partnership to promote education and eliminate youth violence in our schools and communities.

## **New SE Dallas Schools**

C.A. Tatum Jr. Elementary School (opened 2006) 3002 St. Augustine Road, Dallas, TX 75227

Henry B. Gonzalez Elementary School (opened 2006) 6610 Lake June Road, Dallas, TX 75217

Frank Guzick Elementary School (opened 2006) 5000 Berridge Lane, Dallas, TX 75227

#### **Sources:**

Dallas Independent School District
NCTOG
The J. McDonald Williams Institute
Texas Education Agency
Texas Higher Education Coordinating Board
Dallas County
U.S. Census