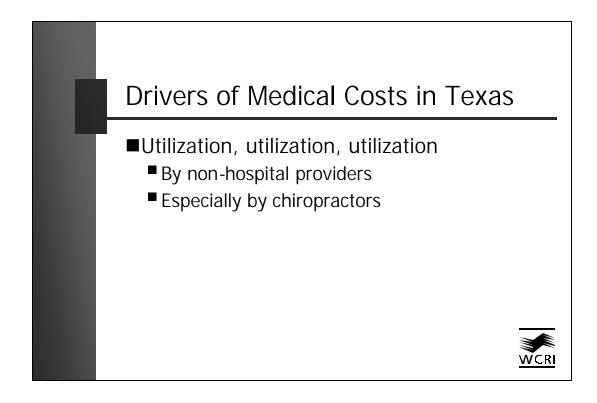


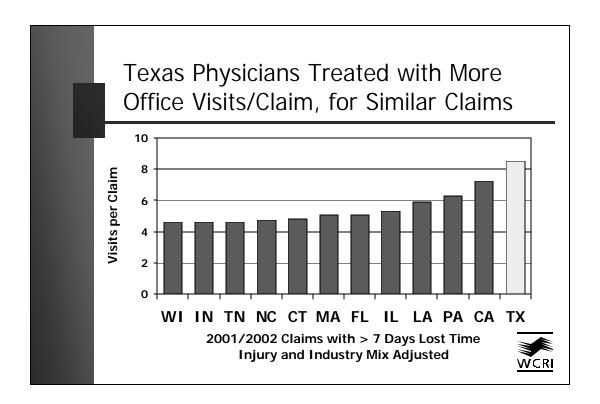
Frequency of PPD/Lump-Sum Claims Grew Steadily in Texas				
Year	% Claims with PPD or Lump Sum Payments			
1996/1997	33.3			
1997/1998	34.1			
1998/1999	35.2			
1999/2000	36.6			
2000/2001	36.4			
2001/2002	37.7			
	WCRI			

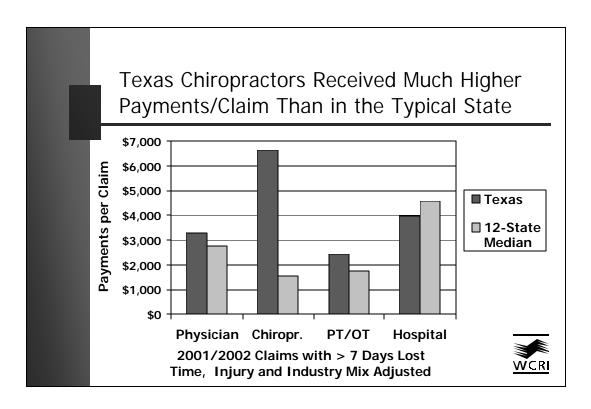


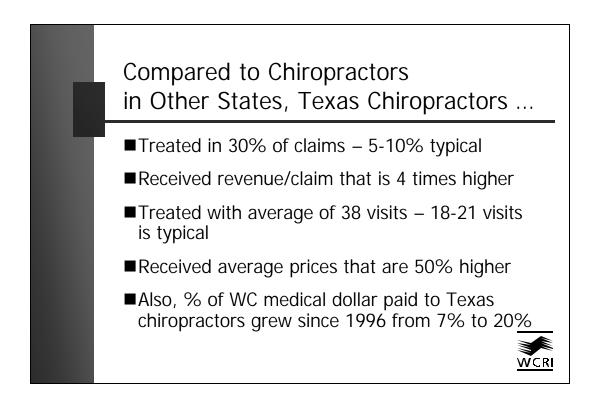
F	Average Prices Are Lower and Utilization Higher Than Typical State				
		<u>TX</u>	12-State <u>Median</u>	<u>% Diff</u>	
	Average payment/claim	n \$9,314	\$6,736	+38%	
	# services/visit	3.9	3.4	+15%	
	# visits/claim	33.2	20.2	+64%	
	Average price/service	\$75	\$109	-31%	
	2001/2002 Claims with > 7 Days Lost Time (Injury/Industry Mix Adjusted) WCR			WCRI	

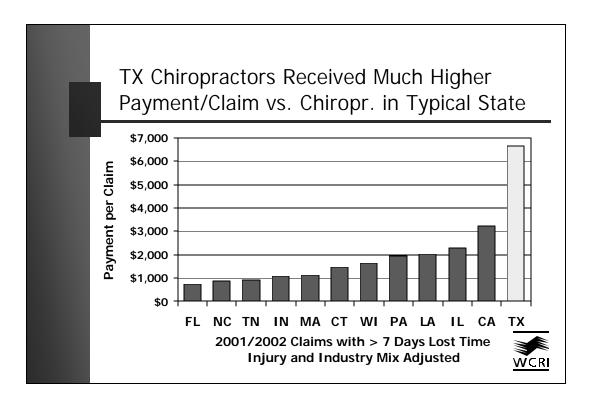
More Visits/Claim to Physicians &
Chiropractors, for Similar Claims

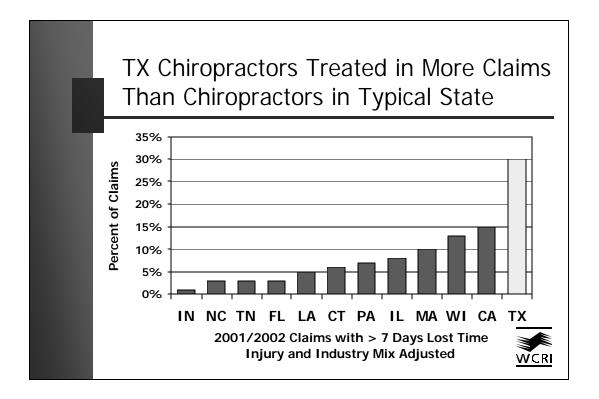
		Visits per Claim				
Physician	<u>TX</u> 12.0	<u>12-State Median</u> 8.9	<u>Difference</u> ↑ 35%			
Chiropractor	38.4	19.8	↑ <b>9</b> 4%			
PT/OT	15.4	14.6	↑ 5%			
P1/U1 15.4 14.6 15% 2001/2002 Claims with > 7 Days Lost Time (Injury/Industry Mix Adjusted)						

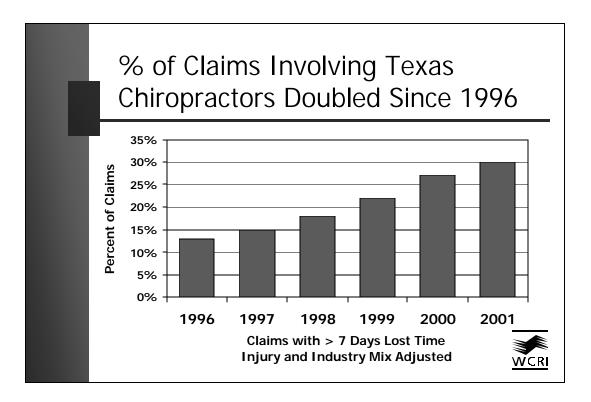


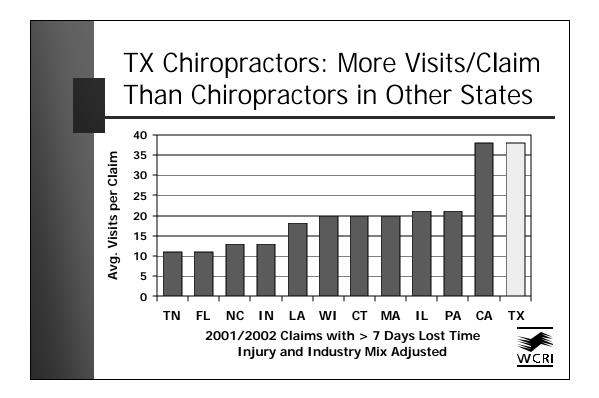


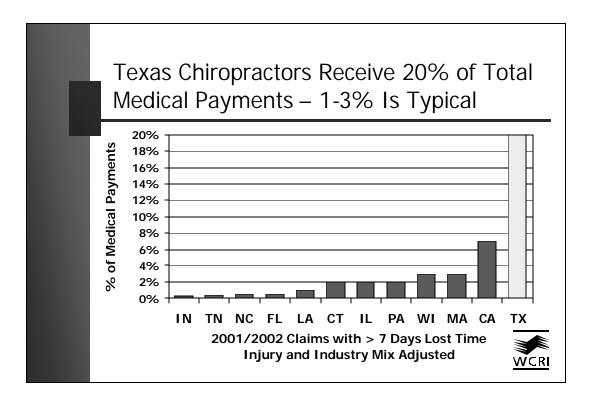


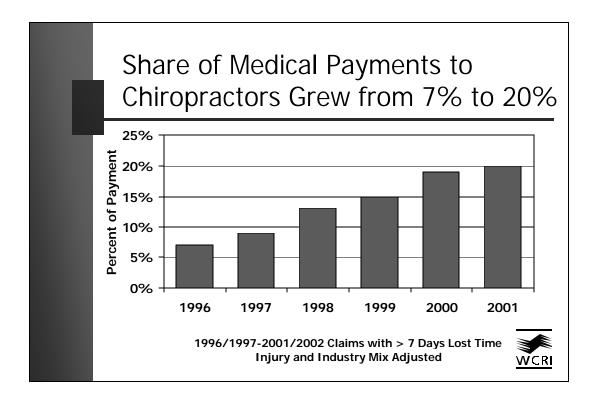


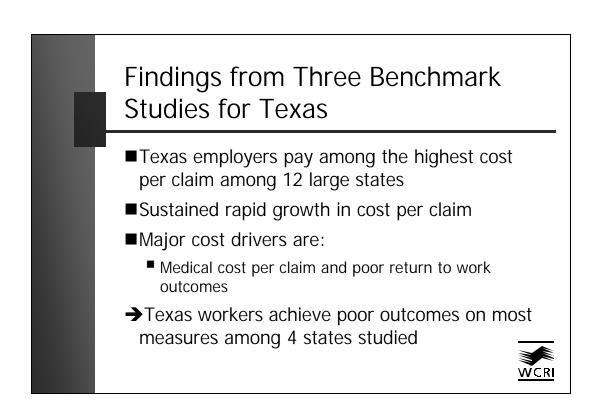


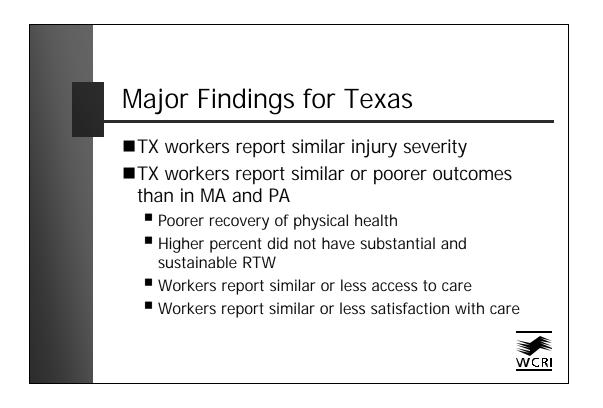












## Four States Co-sponsored

Texas – Research & Oversight Council
California – State WC Agency
Pennsylvania – State WC Agency
Massachusetts – State WC Agency

■Expect to add 4-8 more states in 2004

